

# **BG600-S series**

PRODUCT DESCRIPTION

Industrial transfer peristaltic pump



## **CHONRY** 创锐

# **BG600-S** series

PRODUCT DESCRIPTION

Industrial transfer peristaltic pump

Used in admixture conveyors, tubular centrifuges and other equipment supporting the use

Max flow 12000mL/min Max speed 600rpm





# BG600-S series Peristaltic Pump

BG600-S is a high-flow industrial peristaltic pump. It is equipped with pump heads such as YZ35 and YZ35-13. It can cascade multiple pump heads, digital knob adjustment, and two-way large torque. The current flow or speed is displayed through 4-digit LED, and the liquid volume can be calibrated. It supports the RS485/MODBUS communication protocol, and the knob adjusts the parameters. The operation is simple and convenient.

#### Power off save

Can automatically save the control parameters when the last power failure

#### Flow calibration

After setting the target flow, input the actual flow value, and the system will automatically perform flow correction

#### **External control function**

Support RS485/MODBUS communication protocol, the protocol can also be customized according to customer needs

#### One key full speed

For quick cleaning, filling, emptying of pipes

#### **Suction function**

Pump can be customized to reverse operation after shutdown to prevent liquid dripping

### Can be cascaded

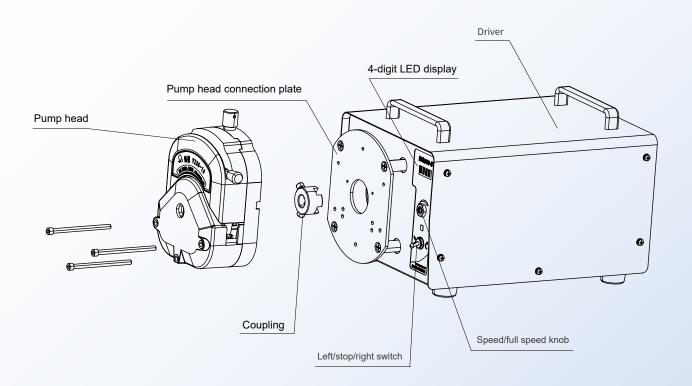
Bidirectional high torque, low power consumption motor, can cascade multiple pump heads

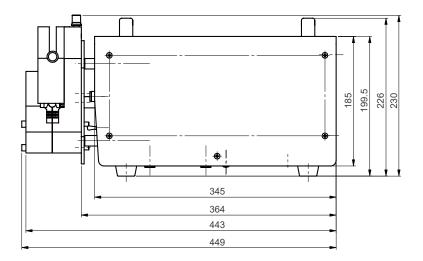
# **Technical parameter**

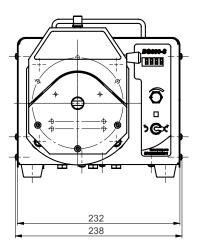
Technical parameter	
Drive model	BG600-S
Max speed	600rpm (reversible)
Speed resolution	0.1rpm
Max flow	12000mL/min
Speed mode	Digital knob to adjust the speed
Display method	4-digit LED displays current speed or flow
Suction angle	10°-720° (0° means no back suction)
Suction speed	10-300rpm
Power supply	AC220±10% (standard) or AC110V±10% (optional)
Power	<400W
External control interface	Start control/direction control/speed control (0-5V, 0-10V, 4-20mA optional) RS485 serial communication
Drive size	364X238X226 (mm)
Drive weight	19kg

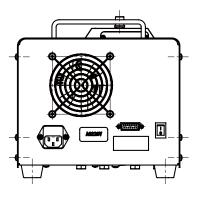
# Schematic diagram of structure and function

Pump head  $\rightarrow$  Coupling  $\rightarrow$  Pump head connection plate  $\rightarrow$  Driver









(Unit: mm)

# **CHONRY** 创锐

Baoding Chuangrui Precision Pump Co.,Ltd.

Address: NO.369 of HuiYang Street , Baoding 071000, Hebei , China

Mobile: +86 15633705132

Website: http://www.crpump.com Email: support@crpump.com

